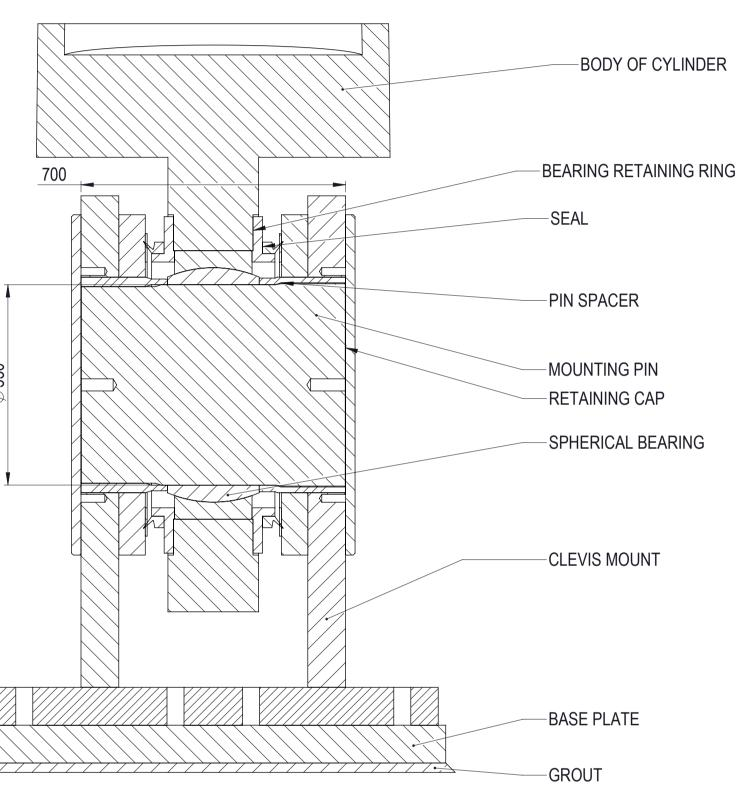
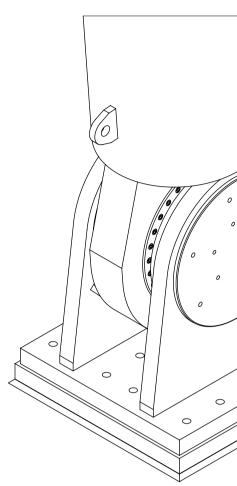


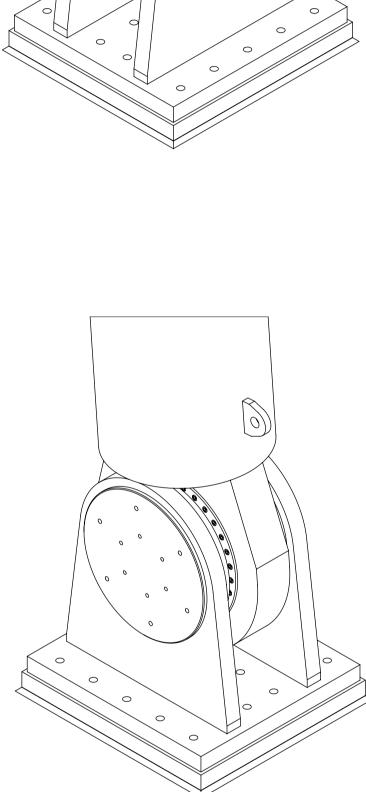
٠



Ø 530







SECTION B-B

	TLINE DESIGN LOPMENT REQ	FOR PLANNING	. FURTH	ER DES	IGN
	IENSIONS ARE	INDICATIVE AN	D REQU	IRE FUR	RTHEF
	TICATION.	ACTURE.			
rev	amendments			check	dat
rev					
ſſ	COMPLEX COMPLEX EASY	COWI			
		lon	AI Br	MP Techni unel Way	) ) ) ology (
			Al Br Ro	MP Techn	) } }
	PS MAKING COMPLEX PS CONFLEX CONSU		Al Br Rd Sc CHA	MP Techn unel Way otherham 50 5WG	ology (
			AI Br Rd St St	MP Technunel Way otherham 50 5WG	ology (
		DOMHLACHT	Al Br Rd Se CHA I T CON	MP Technunel Way otherham 50 5WG	ology (
Clien			Al Br Rd Se CHA I T CON	MP Technunel Way otherham 50 5WG	ology (
Clien Proje	CONSU t CONSU t CONSU t CONSU	DOMHLACHT	Al Br Rd Se CHA I T CON	MP Technunel Way otherham 50 5WG	ology (
Clien Proje	CONSU t CONSU t CONSU t CONSU			MP Technunel Way otherham 50 5WG	ology (
Clien Proje Title Proje CP	CONSU CONSU t CONSU t CONSU t CONSU	Dender Mount Sheet Size		MP Technunel Way otherham 50 5WG LAFOI MPAN ringing rublin Port o 2040 wing Sc 1:2	ology (
Clien Proje Title CP Draw	Consult Consul	Dender Mount Sheet Size A1	Al Br R CHA T CON CT	MP Technunel Way otherham 50 5WG LAFOI MPAN ringing rublin Port o 2040 wing Sc 1:2	ology ( RT ( sale 20 3

14/07/2023